Effect of HM15211, a novel long-acting GLP-1/GIP/Glucagon triple agonist in the neurodegenerative disease models

Won Ki Kim¹, Jeong A Kim¹, Sang Yun Kim¹, Sang-Hyun Lee¹, Sung Min Bae¹, In Young Choi¹, Young Hoon Kim¹. ¹Hanmi Pharm. Co., Ltd, Seoul, South Korea

ABSTRACT

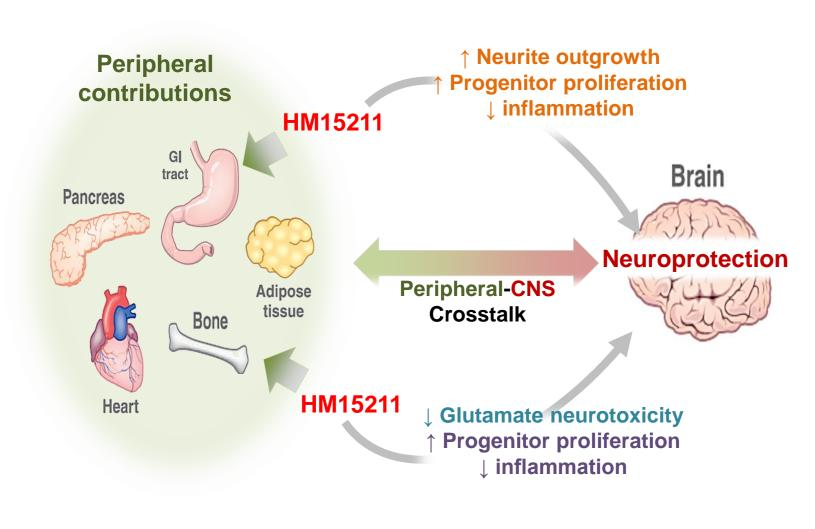
Metabolic disturbances such as diabetes and obesity, are a potential risk factors for progressive neurodegenerative disease such as Parkinson's disease (PD), Alzheimer's disease (AD), and multiple sclerosis (MS). There is evidence that an anti-diabetic or obesity drug of the glucagon-likepeptide-1(GLP-1) family has direct neuroprotective effects in an experimental models generative disease. Recently, we have developed HM15211, a novel long-acting GLP-1/GIP/Glucagon triple agonist. Previous studies have shown that HM15211 with a unique activity profile exerted neuroprotective effects in the 1-methyl-4-phenyl-1,2,3,6-tetrahydropyridine (MPTP) induced sub-chronic PD mice model. In the present study, we evaluated 1) the neuroprotective effects of HM15211 in chronic MPTP/probenecid PD model, 2) the protection of AD progression in diabetic model, and 3) neuroprotective effect in the relapsing-remitting experimental autoimmune encephalomyelitis (EAE) model of MS

In chronic PD mice model, HM15211 administration protected dopaminergic neuronal death and decreased alpha synuclein in striatum. Together with these efficacies, HM15211 significantly improved the MPTP/probenecid induced motor impairments in behavior tests. In addition, HM15211 reversed inflammatory cytokines and oxidative stress marker in aged db/db mice, which have a pathological characters of AD. These results suggest that HM15211 have a protective effect in progression from diabetes to AD. In another experiment, HM15211 have shown the anti-inflammatory and neuroprotective effects in the EAE mouse model of MS. HM15211 administration significantly reduced the EAE clinical score and resulted in the reversal of histopathological sequelae compared to vehicle. Furthermore, HM15211 administration decreased pro-inflammatory cytokines, while it upregulated anti-inflammatory cytokines

Based on these observations, HM15211 might be a potential therapeutic option for the neurodegenerative diseases

BACKGROUND

• Neuroprotective effects of GLP-1¹, glucagon² and GIP³



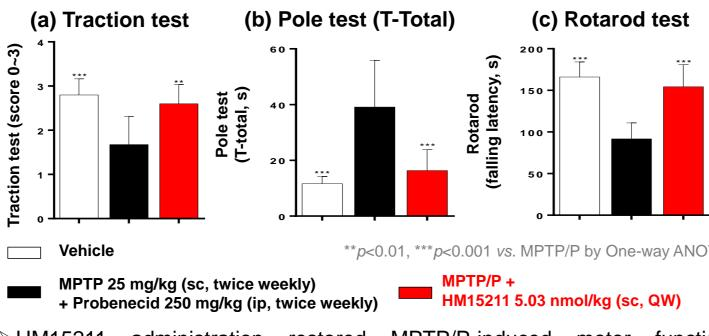
METHODS

- subcutaneously administered once a week for 6 weeks
- treated with HM15211, once every two days for 12 weeks
- subcutaneously treated with HM15211 from day 1

RESULTS

Functional evaluation in MPTP/P-induced chronic Parkinson's diseases (PD) mice model

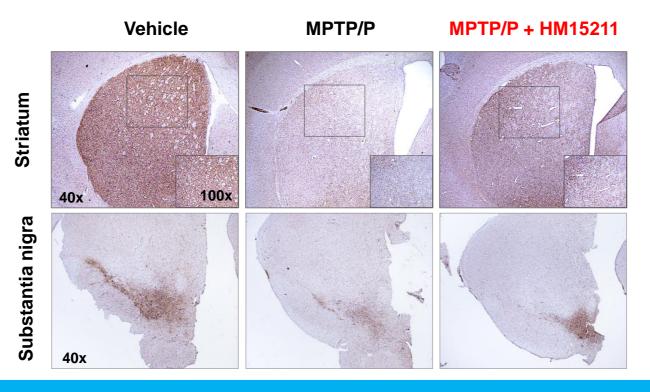
Figure 1. Motor function restoring effects of HM15211



>HM15211 administration restored MPTP/P-induced motor function impairment in (a) traction test, (b) pole test and (c) rotarod test

Neuroprotection in chronic PD mice

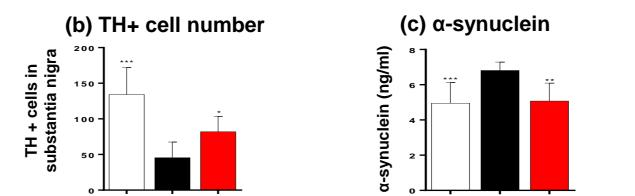
Figure 2. Dopaminergic neuroprotection by HM15211 (a) Dopaminergic neuron staining (TH; tyrosine hydroxylase)



 Chronic Parkinson's disease mice model was induced by 1-methyl-4phenyl-1,2,3,6-tetrahydropyridine (MPTP) in combination with probenecid intraperitoneal injection, twice a week for 5 weeks and HM15211 was

 db/db mice are well-established diabetic model. It has been reported that db/db mice increase amyloid beta 1-42. Thus we chose db/db mice to elucidate the prophylactic effect of HM15211 on the development of Alzheimer's disease. Six weeks old db/db mice were subcutaneously

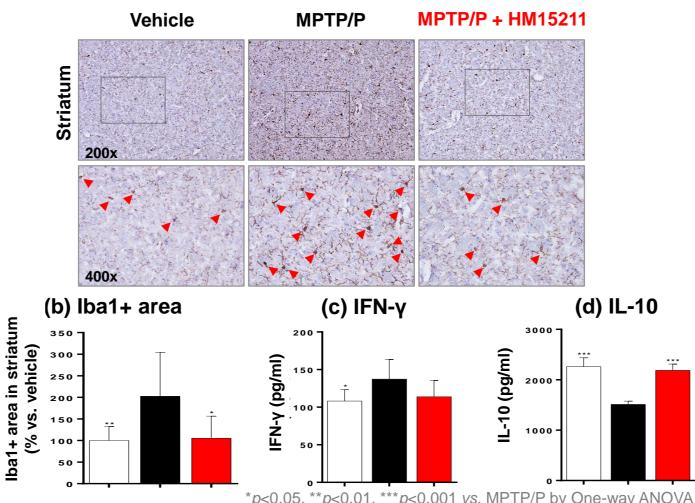
 The relapsing-remitting EAE mouse model established by injecting SJL mice with an emulsion of PLP139-151 in complete Freund's adjuvant, followed by administration of pertussis toxin was utilized. To evaluate the prophylactic effects of HM15211 on EAE model, the mice were



>HM15211 protected MPTP/P-induced dopaminergic neuronal cell damage in the striatum and the substantia nigra (a, b) and also effectively inhibited the α -synuclein toxicity, which was induced by MPTP/P (c)

Mechanisms of neuroprotection in chronic PD mice

Figure 3. Anti-inflammatory effects of HM15211 (a) Microglia staining (Iba1)

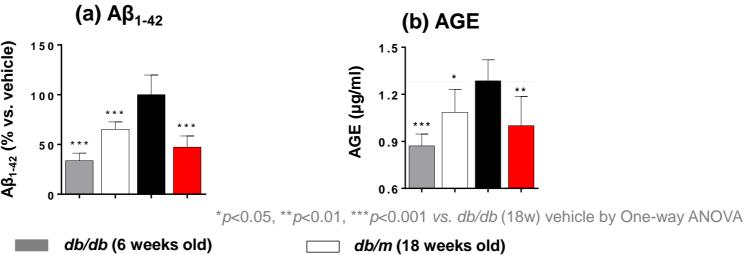


>In striatum of MPTP/P-induced chronic PD mouse model, HM15211 reduced the area covered by microglia (a, b) and reversed the induction of IFN- γ (c)

and the reduction of IL-10 (d) levels Iba1 : Ionized calcium binding adaptor molecule 1

Alzheimer diseases' pathological resolution in db/db mice

Figure 4. Inhibited accumulation of $A\beta_{1-42}$ and AGE by HM15211



db/db (18 weeks old)

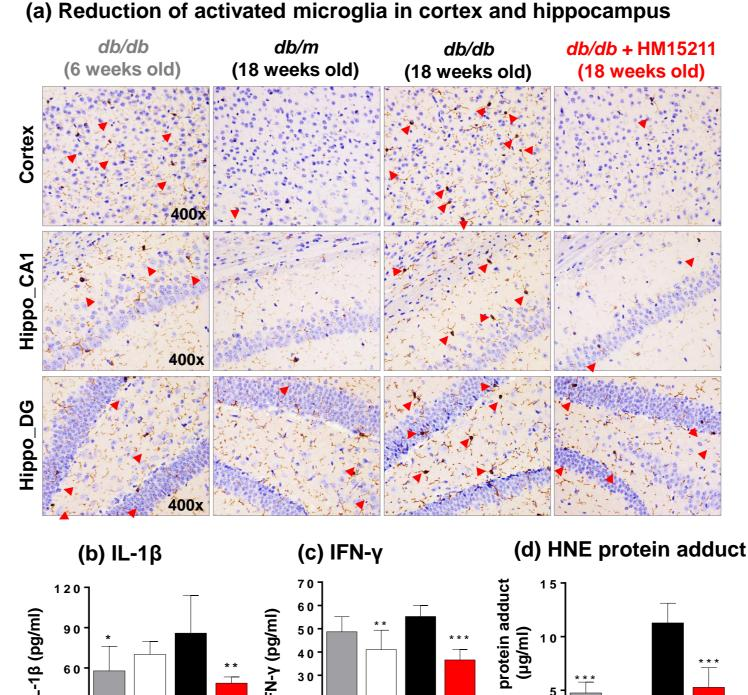
> The A β_{1-42} levels in cortex was increased in *db/db* mice, but HM15211 prevented the accumulation of $A\beta_{1-42}$ (a). Also, HM15211 effectively decreased the AGE (Advanced glycation end product), which is a factor in worsening of neurodegenerative disease $A\beta_{1-42}$: Amyloid beta₁₋₄₂

db/db (18 weeks old) + HM15211 1.08 nmol/kg, Q2D

p<0.01, *p<0.001 vs. MPTP/P by One-way ANOVA

Mechanisms of neuroprotection in *db/db* mice

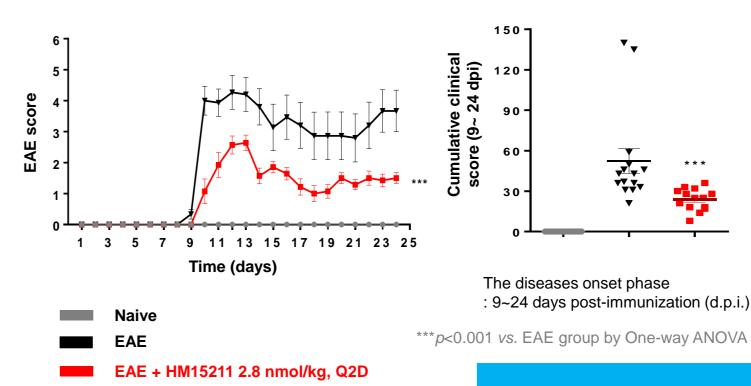
Figure 5. Reduced inflammation and oxidative stress by HM15211



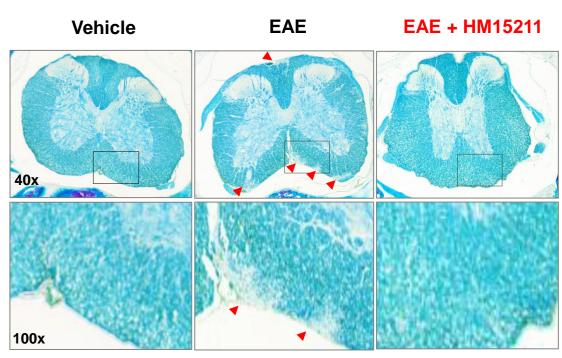
p<0.05, **p<0.01, ***p<0.001 vs. db/db (18w) vehicle by One-way ANOVA >HM15211 reduced activated microglia in cortex and hippocampus of *db/db* mice brain (a). Also, HM15211 decreased of IL-1 β (b), IFN- γ (c) and HNE protein adduct (d) levels of *db/db* mice cortex

Neuroprotective effects in EAE mouse model of multiple sclerosis

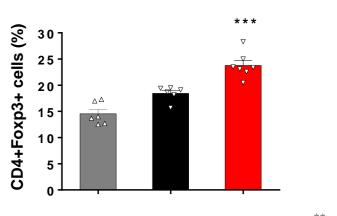
Figure 6. Preventive effects of HM15211 in EAE mouse model (a) Reduction of the EAE score



(b) Reduction of demyelination in spinal cord (Luxol fast blue staining) EAE + HM15211



(c) Enhancement of Treg cell population (d) Induction of IL-10 mRNA level



➤HM15211 administration significantly reduced the EAE clinical score (a) and inhibited demyelination in spinal cord, compared to vehicle (b). Also, HM15211 increased the percentage of splenic Treg cells (c) and upregulated anti-inflammatory cytokines, IL-10 (d)

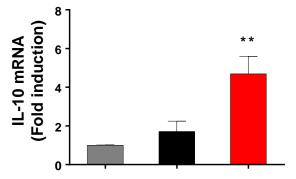
CONCLUSIONS

- induced chronic Parkinson's disease, restoring motor function
- HM15211 reversed pathological characters of Alzheimer's disease such as the A β_{1-42} and AGE accumulations in aged *db/db* mice
- HM15211 reduced EAE clinical score and demyelination in spinal cord (EAE) model of MS
- These neuroprotective effects of HM15211 are derived from anti inflammatory properties in the neurodegenerative animal models.
- In conclusion, HM15211, a novel long-acting GLP-1 / GIP / Glucagon diseases

REFERENCES

- 1. Yazhou Li et al., *Proc Natl Acad Sci U S A*. Jan 27;**106**(4):1285-90 (2009)
- 2. Rami Abu Fanne et al., Am J Physiol Regul Integr Comp Physiol 301: R668–R673 (2011)
- Yanwei Li et al., Neuropharmacology. **101**, 255e263 (2016)





p<0.01, *p<0.001 vs. EAE group by One-way ANOVA

HM15211 inhibited the increase of α-synuclein in MPTP/Probenecid-

in the relapsing-remitting experimental autoimmune encephalomyelitis

tri-agonist, might have therapeutic potential for neurodegenerative

Hanmi Pharm. Co., Ltd.