Potent weight loss effects and mechanism of a novel long-acting glucagon analog, HM15136, in animal models

Jong Suk Lee¹, Jung Kuk Kim¹, Jinyoung Kim¹, Eun Jin Park¹, Joo-Young Dong¹, Sang-Hyun Lee¹, Sung Min Bae¹ and In Young Choi¹ ¹Hanmi Pharm. Co., Ltd, Seoul, South Korea

ABSTRACT

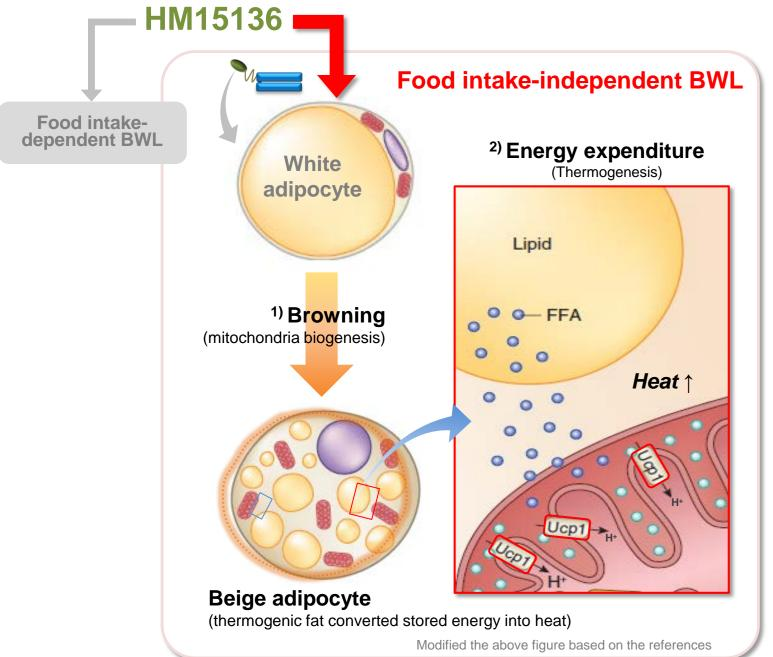
Clinical use of glucagon (GCG) has long been limited to the acute treatmen of insulin-induced hypoglycemia. However, recent studies demonstrate that GCG also plays a central role in the regulation of lipid metabolism and body weight, suggesting its potential application in managing obesity. Consisten with this new concept, we observed that chronic treatment with the nove long-acting glucagon analog, HM15136, led to body weight loss (BWL) with minimized effects on blood glucose (BG) control. To further explore the therapeutic potential of HM15136 in obesity, the present study compared the BWL effects of HM15136 with various incretin therapeutics targeting obesity and investigated the potential BWL mechanism in vivo

In DIO mice, HM15136 showed greater BWL than GLP-1 agonist such as liraglutide even under pair-feeding conditions indicating appetite-independer BWL by HM15136. As to the postulated mechanism, HM15136 increased the expression of PGC-1α and UCP-1 in white adipose tissue (WAT). Consister with these results, HM15136 enhanced the energy expenditure in DIO mice Together with the reduced respiratory exchange ratio (RER), these results suggested that HM15136 may induce WAT browning a mechanism through which energy expenditure can increase. Next, to investigate the potentia implication of HM15136 in cardiovascular risk, telemetry system was applied and HM15136 treatment showed no abnormal increases in heart rate and blood pressure in SD rats

Based on these results, we propose that the novel long-acting glucagon analog, HM15136, could be a potential therapeutic option for the management of obesity. Human studies are needed to confirm these therapeutic benefits and to evaluate the safety of HM15136

BACKGROUND

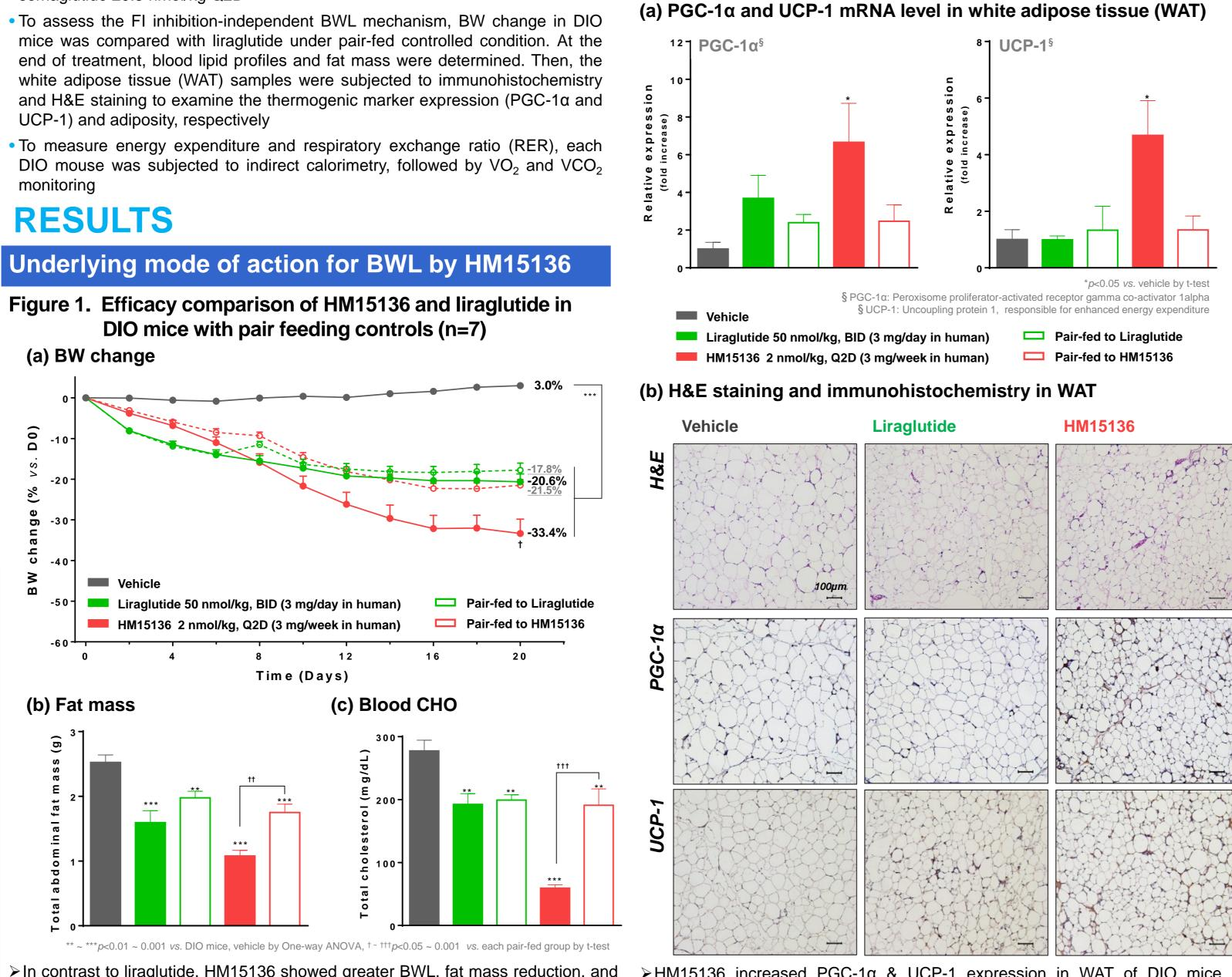
HM15136 might have therapeutic potential in obesity via food intake inhibition-dependent and -independent mechanism ✓ Expected benefits of HM15136 for obesity treatment



METHODS

- To compare the BWL efficacy between HM15136 and GLP-1RA, either HM15136 or various GLP-1RAs (liraglutide, dulaglutide or semaglutide) was subcutaneously administered into diet-induced obesity (DIO) mice for 4 weeks The dose tested were HM15136 2.0 nmol/kg, once every 2 days (Q2D); liraglutide 50 nmol/kg twice-daily (BID); dulaglutide 2.7 nmol/kg Q2D; semaglutide 20.5 nmol/kg Q2D
- UCP-1) and adiposity, respectively
- monitoring

RESULTS

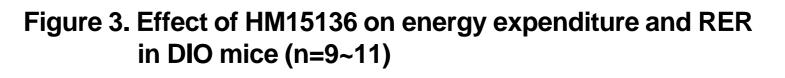


HM15136 increased PGC-1α & UCP-1 expression in WAT of DIO mice, > In contrast to liraglutide, HM15136 showed greater BWL, fat mass reduction, and blood CHO reduction than pair-fed group, suggesting additional satietysuggesting WAT browning independent BWL

American Diabetes Association's (ADA) 79th Scientific Sessions, San Francisco, CA, USA; June 7-11, 2019

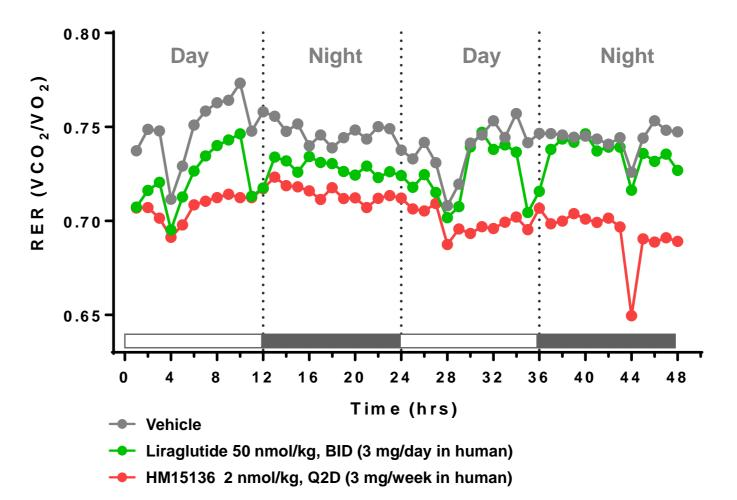
Promotion of WAT browning and energy expenditure

Figure 2. Effect of HM15136 on WAT phenotype change in DIO mice (n=7)

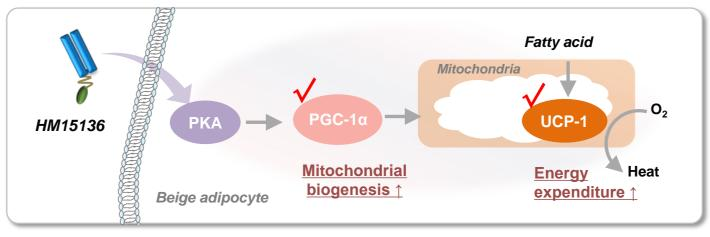


(a) Energy expenditure Dav 0 4 8 12 16 20 24 28 32 36 40 44 48 Time (hrs)

(b) Respiratory exchange ratio (RER)



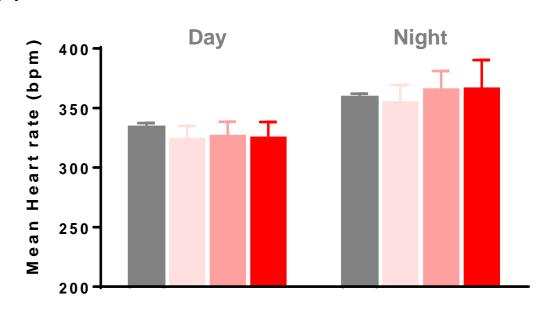
(c) Suggested mechanism for WAT browning and enhanced energy expenditure by HM15136



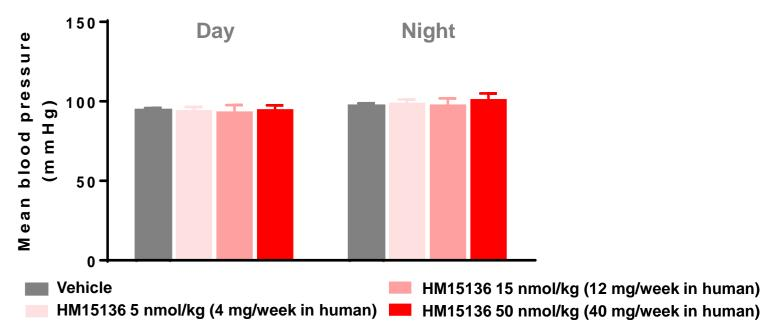
>Unlike liraglutide, HM15136 increased energy expenditure in DIO mice. Reduced RER suggests more fat burning by HM15136

Safety assessment: cardiovascular (CV) risk

Figure . CV risk assessment in SD rats (n=3) (a) Mean heart rate



(b) Mean blood pressure



>In SD rats, HM15136 dose escalation up to 50 nmol/kg did not show any increases in HR and BP, suggesting negligible CV risk of HM15136

CONCLUSIONS

- HM15136 is a novel long-acting glucagon analog developed for the treatment of obesity
- DIO mice
- to WAT browning
- burning in DIO mice
- No CV-related effects are observed in SD rats
- current anti-obesity drugs such as GLP-1RA

REFERENCES

- K Kinoshita et al., Endocrinology. **115**, 3484-92 (2014)
- V. Salem et al., Diabetes Obes Metab. 18, 72-81 (2016)
- Kim T et al., Diabetes. 67, 2157-2166 (2018)

Hanmi Pharm. Co., Ltd.

• Therefore, HM15136 might be a novel therapeutic option for obesity by providing favorable metabolic phenotype changes not observed in

• Unlike liraglutide, HM15136 shows greater BWL than pair-fed group in • HM15136 increases the expression of PGC-1α and UCP-1 in WAT, leading • Consistently, HM15136 increases energy expenditure via enhanced fat

